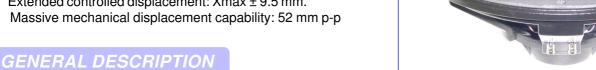


# 18P1200Nd

200 Series

### **KEY FEATURES**

- Real 1200 W AES power handling
- Sensitivity: 98 dB @ 2.83V
- 4" duo technology voice coil
- Forced air convection circuit for low power compression
- Extended controlled displacement: Xmax ± 9.5 mm.



This model is the result of an extensive and intense research of every single constituent part of an electro-dynamic loudspeaker, rethinking the basics and taking care of every detail, to withstand the extreme power conditions it has been designed to work in. All this investigation is reflected in the new and innovative technologies developed by Beyma and applied in this new transducer.

#### **DUO TECHNOLOGY 4" VOICE COIL**

- Laminated former combining two different advanced technology materials to enhance the voice coil life.
- Voice coil winding coiled over the two faces of the former.
- Double insulation paper (inner and outer) for optimum force transmission.
- Superficial treatment of the voice coil winding to provide further protection to the voice coil wire.

#### **HEAT DISSIPATION**

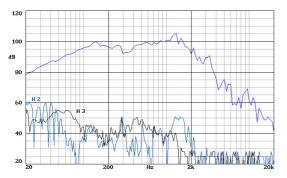
- Low power compression due to the use of a forced convection mechanism.
- This design has been optimized with the extensive use of miniature high temperature probes and real-time temperature acquisition systems, together with a thermographic camera to obtain real images of the heat distribution in the voice coil and forced convection effects.

#### **MOVING ASSEMBLY**

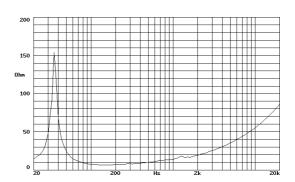
- High stiffness weather resistant paper cone.
- Beyma Double Conex Spider technology (D.C.S.): the conex is a fireproof material that insures the preservation of the spider mechanical properties under extreme power conditions.
- Beyma Mechanical Mirror Suspension System (M.M.S.S.): the diaphragm surround and the double spider have been carefully designed with the assistance of Finite Element calculations in order to match coherently, enabling long and controlled cone displacements.

#### **UNDER-POLE NEODYMIUM MAGNET TOPOLOGY**

- F.E.A. optimized under-pole magnet topology. This geometry maximizes the flux density in the air-gap and completely eliminate the leakage magnetic field, avoiding any possible magnetic interference with other equipment.
- High temperature neodymium magnets.



Note: on axis frequency response measured with loudspeaker standing on infinite baffle in anechoic chamber, 1w @ 1m.





#### PROFESSIONAL LOUDSPEAKERS

## 18P1<sub>18P1200Nd</sub>

#### P1200 Series

#### TECHNICAL SPECIFICATIONS

Nominal diameter 460 mm. 18 in. Rated impedance 8 ohms Minimum impedance 6 ohms Power capacity\* 1200 w AES 2400 w **Program power** 98 dB 2.83v @ 1m @ 2π Sensitivity Frequency range 25 - 2000 Hz Recom. enclosure vol. 80 / 200 I 2.8 / 7 ft.3 Voice coil diameter 100 mm. 4 in. Magnetic assembly weight 6 kg. 13.2 lb. **BL** factor 26.3 N/A **Moving mass** 0.199 kg. Voice coil length 25 mm Air gap height 14 mm X damage (peak to peak) 52 mm

#### **MOUNTING INFORMATION**

Overall diameter 460 mm. 18.11 in. Bolt circle diameter 438 mm. 17.24 in. Baffle cutout diameter:

 - Front mount
 415 mm. 16.34 in.

 - Rear mount
 400 mm. 15.75 in.

 Depth
 203 mm. 7.99 in.

 Volume displaced by driver
 13 | 0.46 ft.³

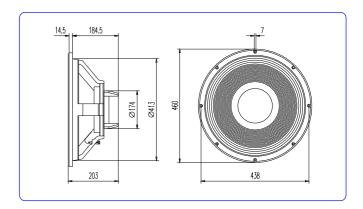
 Net weight
 8.5 kg. 18.7 lb.

 Shipping weight
 10 kg. 22 lb.

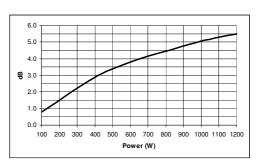
### THIELE-SMALL PARAMETERS\*\*

Resonant frequency, fs	37 Hz
D.C. Voice coil resistance, Re	5.3 ohms.
Mechanical Quality Factor, Qms	10.39
Electrical Quality Factor, Qes	0.35
Total Quality Factor, Qts	0.34
Equivalent Air Volume to Cms, Vas	1981
Mechanical Compliance, Cms	93 <b>μ</b> m / N
Mechanical Resistance, Rms	4.5 kg / s
Efficiency, ηο (%)	2.7
Effective Surface Area, Sd (m²)	$0.1225m^2$
Maximum Displacement, Xmax***	9.5 mm
Displacement Volume, Vd	1164 cm <sup>3</sup>
Voice Coil Inductance, Le @ 1 kHz	2.3 mH

### **DIMENSION DRAWINGS**



#### **POWER COMPRESSION LOSSES**



Note: These losses are calculated from a five minutes AES power test applying band limited pink noise (50-500 Hz). The loudspeaker is free-air standing.

#### **MATERIALS**

Basket: Cast aluminium

• Cone: Paper

Surround: Treated clothVoice coil: Copper wireMagnet: Neodymium

#### Notes:

\*The power capacity is determined according to AES2-1984 (r2003) standard.

Program power is defined as the transducer's ability to handle normal music program material.

\*\*T-S parameters are measured after an exercise period using a preconditioning power test.

The measurements are carried out with a velocity-current laser transducer and will reflect the long term parameters (once the loudspeaker has been working for a short period of time).

\*\*\*The Xmax is calculated as (Lvc - Hag)/2 + Hag/3.5, where Lvc is the voice coil length and Hag is the air gap height.

## beyma *j j*

Polígono Industrial Moncada II · C/. Pont Sec, 1c · 46113 MONCADA - Valencia (Spain) · Tel. (34) 96 130 13 75 · Fax (34) 96 130 15 07 · http://www.beyma.com · E-mail: beyma@beyma.com ·