



SM Series

TECHNICAL SPECIFICATIONS

Throat diameter 36 mm. 1.4 in.

Rated impedance 8 ohms.

Minimum impedance 7.2 ohms @ 3 kHz

D.C. Resistance 5.5 ohms.

Power capacity * 50 w AES above 0.8 kHz

70 w AES above 1.5 kHz

Program power 1.0 w above 1.5 kHz 100 w above 0.8 kHz 140 w above 1.5 kHz Sensitivity ** 108 dB 1 w @ 1m

coupled to TD-385 horn Frequency range 0.6 - 20 kHz

Recommended crossover
Voice coil diameter
Magnetic assembly weight
Flux density

O.8 kHz or higher (12 dB/oct. min.)
72.2 mm. 2.84 in.
2.1 kg. 4.62 lb.
2 T
BL factor

11.36 N/A

MOUNTING INFORMATION

Overall diameter

Depth

S3.5 mm. 2.11 in.

Mounting

Four M6 threaded holes, 90° apart on
101.6 mm (4 in.) diameter circle.

Mounting hardware is supplied.

 Net weight
 2.2 kg.
 4.84 lb.

 Shipping weight
 2.7 kg.
 5.94 lb.

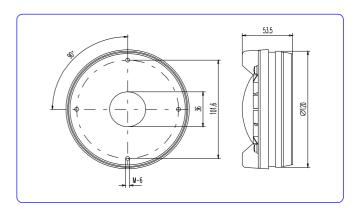
MATERIALS

- **Diaphragm:** titanium.
- Voice coil: edgewound aluminium ribbon.
- Voice coil former: polyimide.
- Magnet: neodymium.

GENERAL DESCRIPTION



DIMENSION DRAWINGS



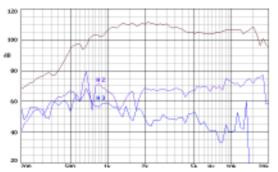
Notes:

- *The power capacity is determined according to AES2-1984 (r2003) standard.
- Program power is defined as the transducer's ability to handle normal music program material.

 **Sensitivity was measured at 1 m distance, on axis, with 1 w input, averaged in the range 1-7 kHz.

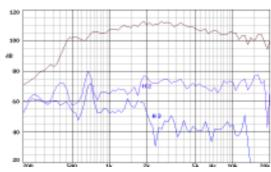
This 2" professional high quality compression driver features a composite diaphragm assembly. The mylar surround provides damping and avoids typical resonant peaks of metal surrounds. By the other hand, the pure titanium dome exhibits the unique mechanical properties of this material. The diaphragm is attached to a 3" edgewound aluminium ribbon voice coil, providing exceptional high acoustic pressure over an extremely wide frequency range. Moreover, the neodymium magnet reduces the net weight around a 50% with regard to a ferrite model. Finally, the use of a rim centred diaphragm allows field replacement without soldering.

FREQUENCY RESPONSE AND DISTORTION CURVES



Note: on axis frequency response measured coupled to TD-385 horn in anechoic chamber, 1w @ 1m.

FREQUENCY RESPONSE AND DISTORTION CURVES



Note: on axis frequency response measured coupled to TD-565 horn in anechoic chamber, 1w @ 1m.

Polígono Industrial Moncada II · C/. Pont Sec, 1c · 46113 MONCADA - Valencia (Spain) · Tel. (34) 96 130 13 75 · Fax (34) 96 130 15 07 · http://www.beyma.com · E-mail: beyma@beyma.com ·